Materials for 6-week jewellery class, per student

Week 1 Earrings up to 3 pairs (see earring components)

Week 2 floating necklace (see necklace and bracelet components)

Week 3 memory wire bracelet, depending on time ring can also be made.

Week 4 chain learners can make statement necklace or charm bracelet

(chain, clasp, jump rings, head pins, beads)

Week 5 choice of beaded pattern bracelet or matching set

Week 6 completion of set or bracelet, catch up week.

Materials guide

Most projects need.

Jump rings big and small eg

4mm x50

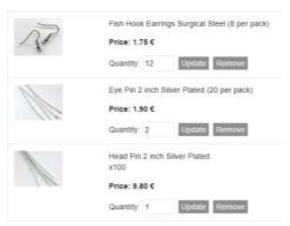
6mm x50



Selection of beads



Sabrikas Let Your Creative Spirit Run Free Big Pack of 80g Acrylic Beads for Jewelry Making (Serene Sapphire) from Amazon



Earrings

Pin head wires approx. 2 inch x40

Eye pin wires approx. 2 inch x20

Fish hook ear wires x 10 (5 pairs)

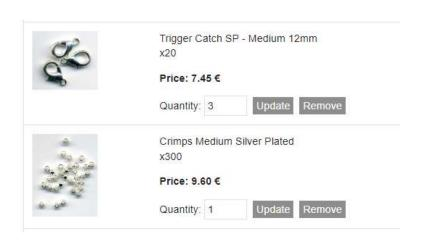
Necklaces and Bracelets

Filament wire x1 reel

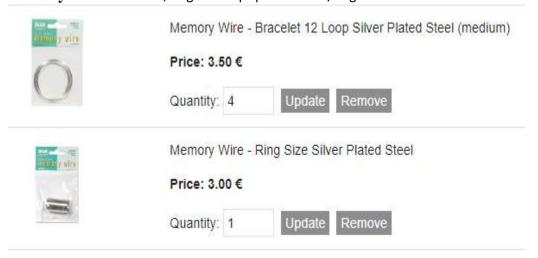
Crimp beads x30

Trigger or lobster clasps x5





Memory Wire bracelets, rings x4 loops per bracelet/ring



Open link chain x1/2 to 1 meter per person



Optional key ring/bag hook

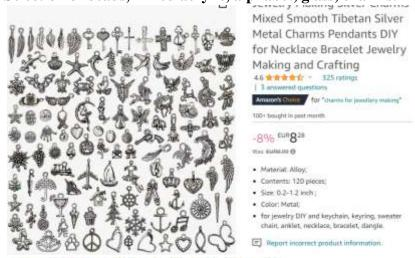
Tools and accessories

Round nose pliers, snipe nose pliers and wire cutters

Beading tray (optional)

Small bags to bring items home,

Selection of beads, mixed acrylic, alphabet, glass, charms.





- Jewellery Making Beads Mix Set
- 80gJewellery Making Beads Mix Set
- 80g